PROCESS MODELING, ANALYSIS AND ENACTMENT WITH THE *FTG+PM* FORMALISM

Istvan David istvan.david@umontreal.ca

QCCCCS SEMINAR

July 8, 2022

What is a process?

precedes, hasEdgeTo...

- Basic structure: partially ordered set of activities (A, ≤)
 - Typically: one init and one finish node \rightarrow lattice
- Workflow?
 - Pretty much the same as the process
 - *Perhaps* more emphasis on the repeatable activities ("work")
 - Business context: always processes, often directly associated with business goals for controlling purposes (PDCA, DMAIC, OODA, etc.) – cf. BPMN, BPEL, etc.

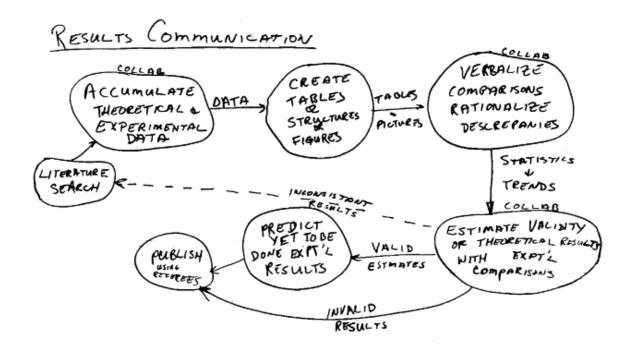


Why? We want to **be explicit** about the sequence of activities that help reaching a goal.



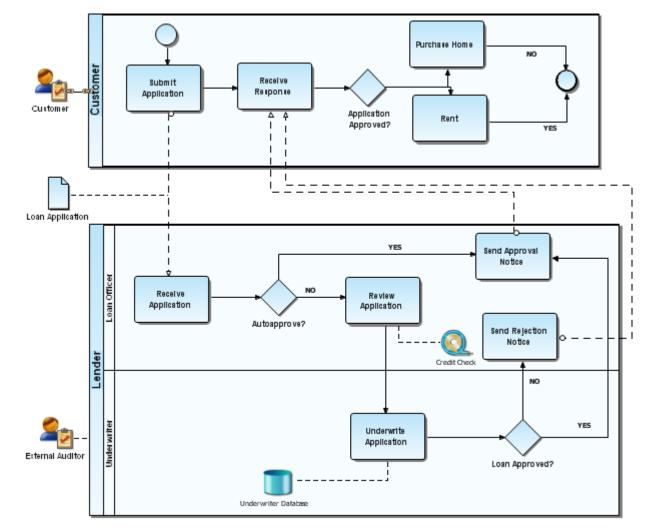
Why? We want to **be explicit** about the sequence of activities that help reaching a goal.

• Visualization, better understanding (visual inspection)





- **Why?** We want to **be explicit** about the sequence of activities that help reaching a goal.
- Visualization, better understanding (visual inspection)
- Analysis, optimization





Why? We want to **be explicit** about the sequence of activities that help reaching a goal.

- Visualization, better understanding (visual inspection)
- Analysis, optimization
- Improving program design

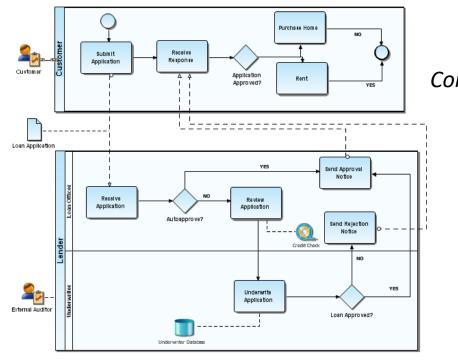
```
module org.proxima.metamodels.generator
12
13
14
     import org.eclipse.emf.mwe.utils.*
15
     import org.eclipse.emf.mwe2.ecore.*
16
17
     var projectName = "org.proxima.metamodels"
     var processGenModelPath = "platform:/resource/${projectName}/model/metamodels.genmodel"
18
19
     var enactmentGenModelPath = "platform:/resource/${projectName}/model/enactment.genmodel
     var codegenGenModelPath = "platform:/resource/${projectName}/model/codegen.genmodel"
20
21
     var directory = "${projectName}/src"
22
23
     Workflow {
24
             bean = StandaloneSetup {
25
                     scanClassPath = true
26
                     platformUri = "..."
                     registerGenModelFile = processGenModelPath
27
28
                     registerGenModelFile = enactmentGenModelPath
29
                     registerGenModelFile = codegenGenModelPath
30
31
32
             component = DirectoryCleaner {
33
                     directory = directory
34
35
36
             component = org.eclipse.emf.mwe2.ecore.EcoreGenerator {
37
             genModel = processGenModelPath
38
             srcPath = "platform:/resource/${directory}"
39
40
41
             component = org.eclipse.emf.mwe2.ecore.EcoreGenerator {
42
             genModel = enactmentGenModelPath
43
             srcPath = "platform:/resource/${directory}"
44
45
46
             component = org.eclipse.emf.mwe2.ecore.EcoreGenerator {
47
             genModel = codegenGenModelPath
48
             srcPath = "platform:/resource/${directory}"
49
```




Process modeling formalisms

Formalism

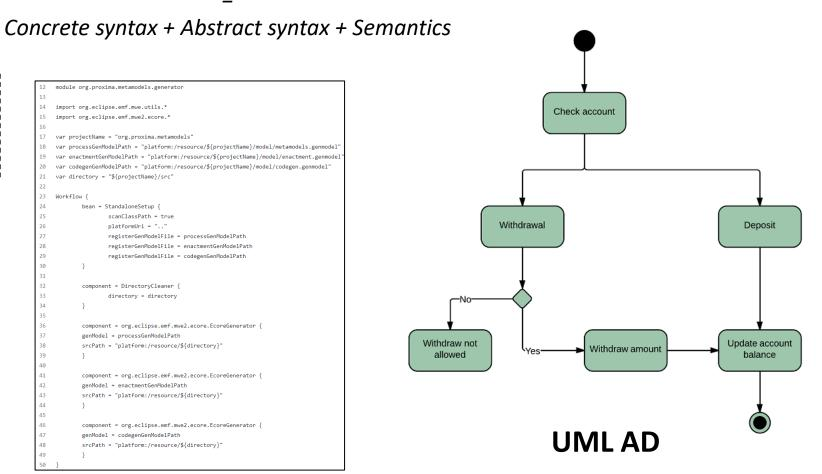
Language + Semantics



BPMN



module org.proxima.metamodels.generator 14 import org.eclipse.emf.mwe.utils.* import org.eclipse.emf.mwe2.ecore.* var projectName = "org.proxima.metamodels' 18 var processGenModelPath = "platform:/resource/\${projectName}/model/metamodels.genmodel var enactmentGenModelPath = "platform:/resource/\${projectName}/model/enactment.genmodel 20 var codegenGenModelPath = "platform:/resource/\${projectName}/model/codegen.genmodel" 21 var directory = "\${projectName}/src" 23 Workflow { bean = StandaloneSetup scanClassPath = true platformUri = "..." registerGenModelFile = processGenModelPath registerGenModelFile = enactmentGenModelPath registerGenModelFile = codegenGenModelPath 30 component = DirectoryCleaner directory = directory component = org.eclipse.emf.mwe2.ecore.EcoreGenerator genModel = processGenModelPath srcPath = "platform:/resource/\${directory}" component = org.eclipse.emf.mwe2.ecore.EcoreGenerator genModel = enactmentGenModelPath srcPath = "platform:/resource/\${directory}" component = org.eclipse.emf.mwe2.ecore.EcoreGenerator genModel = codegenGenModelPath srcPath = "platform:/resource/\${directory}"



Eclipse MWE

van der Aalst Workflow patterns

WORKFLOW PATTERNS

Welcome to my virtual home!



PATTERNS EVALUATIONS VENDORS ABOUT LINKS YAWL IMPACT DOCUMENTATION CONTACTS Control Resource Data

Welcon Exception Handling Workflow Patterns home page

The Workflow Patterns initiative is a joint effort of Eindhoven U Log Imperfection logy (led by <u>Professor Wil van der Aalst</u>) and Queensland University of Technology (led by <u>Professor Arthur ter</u> <u>Hofstede</u>) which started in 1999. The aim of this initiative is the provide structure true basis for process technology. In particular, the research provides a thorough examination of the various perspectives (control flow, data, resource, and exception handling) that need to be supported by a workflow language or a business process modelling language. The results can be used for examining the suitability of a particular process language or workflow system for a particular project, assessing relative strengths and weaknesses of various approaches to process specification, implementing certain business requirements in a particular process-aware information system, and as a basis for language and tool development.


On this web site you will find detailed descriptions of <u>patterns</u> for the various perspectives relevant for process-aware information systems: control-flow, data, resource, exception handling and event log imperfections. In addition you will find detailed <u>evaluations</u> of various process languages, (proposed) standards for web service compositions, and workflow systems in terms of this patterns.

We encourage interactions with interested parties about this research and its applications. For example, vendors can provide self-assessments of evaluations of their products (see the <u>Vendors</u> <u>Corner</u>). Also, we appreciate any feedback in relation to our evaluations (e.g. errors or inaccuracies).

IMPORTANT ANNOUNCEMENT: EVENT LOG IMPERFECTION PATTERN COLLECTION!

Presentation

The quality of event data used in a process mining analysis impacts heavily on the accuracy and reliability of analysis results. The newly added Log Imperfection pattern collection includes 11 event log imperfection patterns, distilled from our experiences in preparing event logs, that neatly capture some commonly encountered quality issues associated with event logs. These patterns form the basis for a systematic approach to identifying and repairing event log quality issues which benefits both the process of preparing an event log and the quality of the resulting event log.





Wil van der Aalst

van der Aalst Workflow patterns

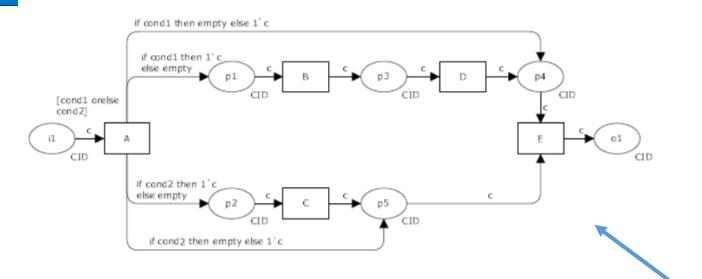


Figure 7: Structured synchronizing merge pattern

BPMN	1.0	+	Supported through
XPDL	2.0	+	Supported by the Ol
UML ADs	2.0	-	Not supported. The



Advanced Branching and Synchronization Patterns

Here we present a series of patterns which characterise more complex branch patterns are often not directly supported or even able to be represented in many *Merge, Multi-Merge and Discriminator.*

In this revision, the *Multi-Choice* and *Multi-Merge* have been retained in their previses been recognized that there are a number of distinct alternatives to the manner in *Synchronizing Merge* (WCP7), the *Acyclic Synchronizing Merge* (WCP37) and the *Get*

In a similar vein, the original *Discriminator* pattern is divided into six (6) disti (WCP29), the *Structured Partial Join* (WCP30), the *Blocking Partial Join* (WCP31) an a more flexible AND-join useful in concurrent processes.

Of these patterns, the original descriptions for the Synchronizing Merge and the Da

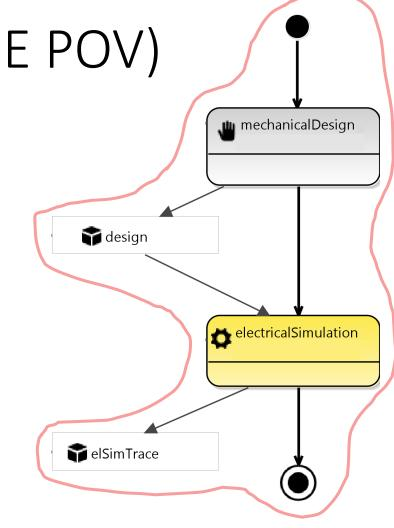
6. Multi-Choice

- 7. Structured Synchronizing Merge
- 8. Multi-Merge
- 9. Structured Discriminator
- 28. Blocking Discriminator
- 29. Cancelling Discriminator
- 30. Structured Partial Join
- 31. Blocking Partial Join
- 32. Cancelling Partial Join
- 33. Generalised AND-Join
- 37. Local Synchronizing Merge
- 38. General Synchronizing Merge
- 41. <u>Thread Merge</u>
- 42. <u>Thread Split</u>

Engineering processes

Engineering processes (from an MDE POV)

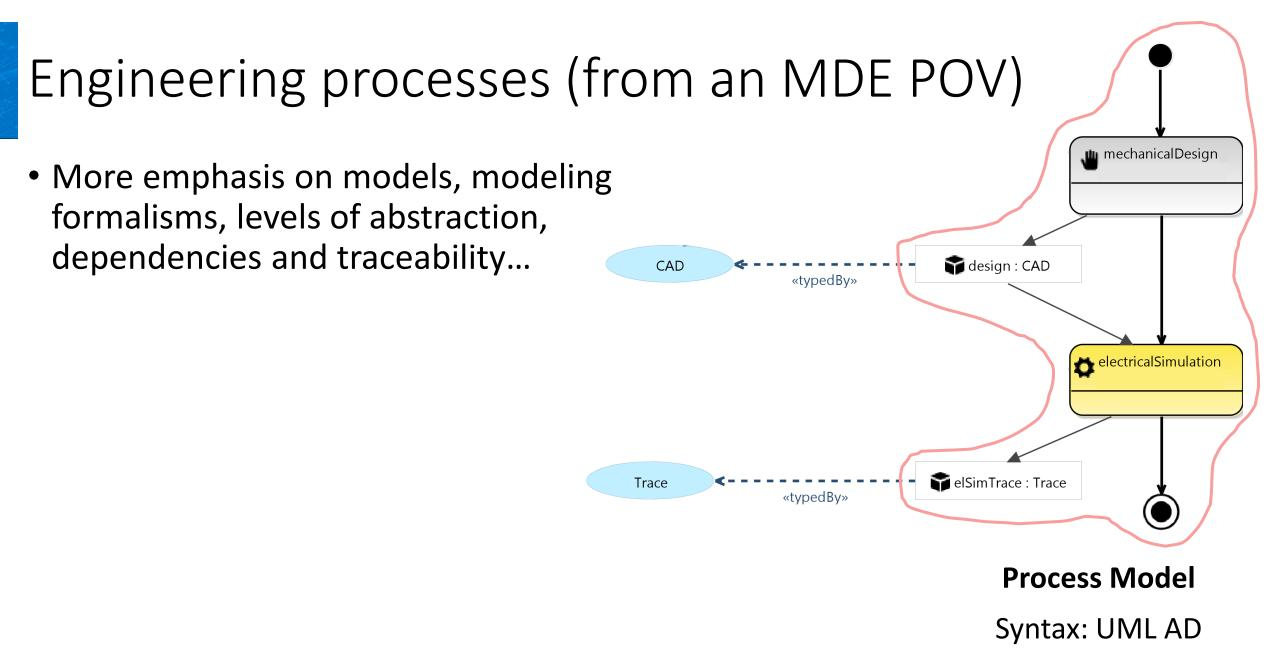
• More emphasis on models, modeling formalisms, levels of abstraction, dependencies and traceability...



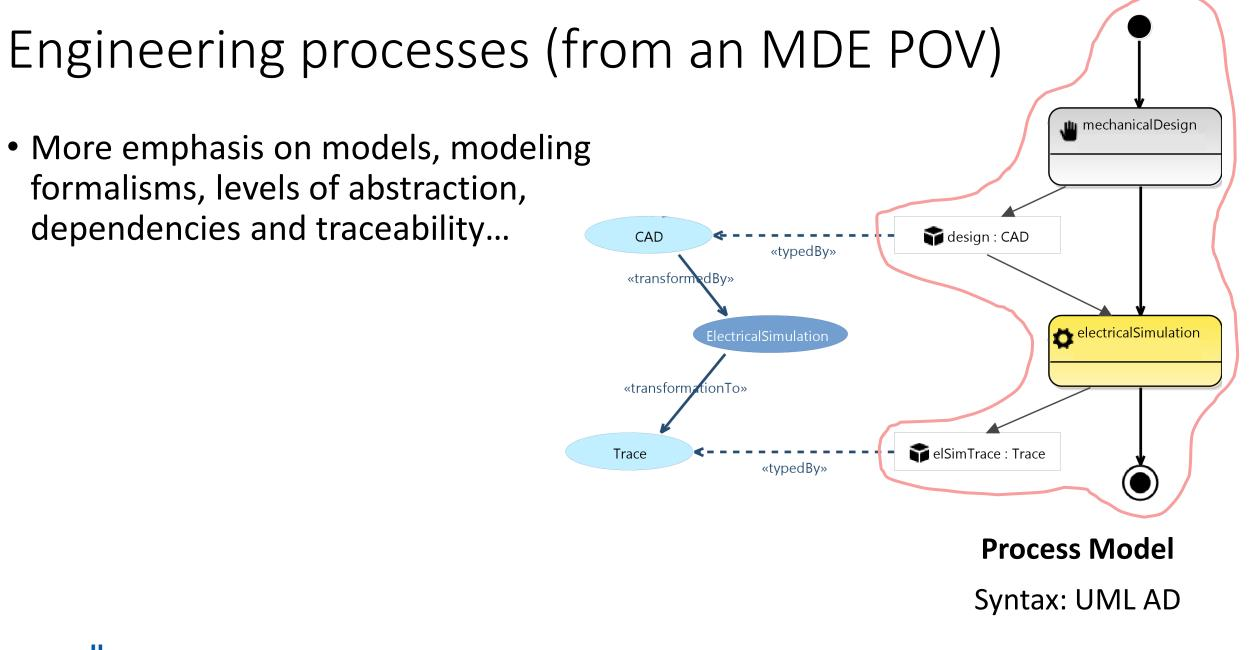
Process Model

Syntax: UML AD

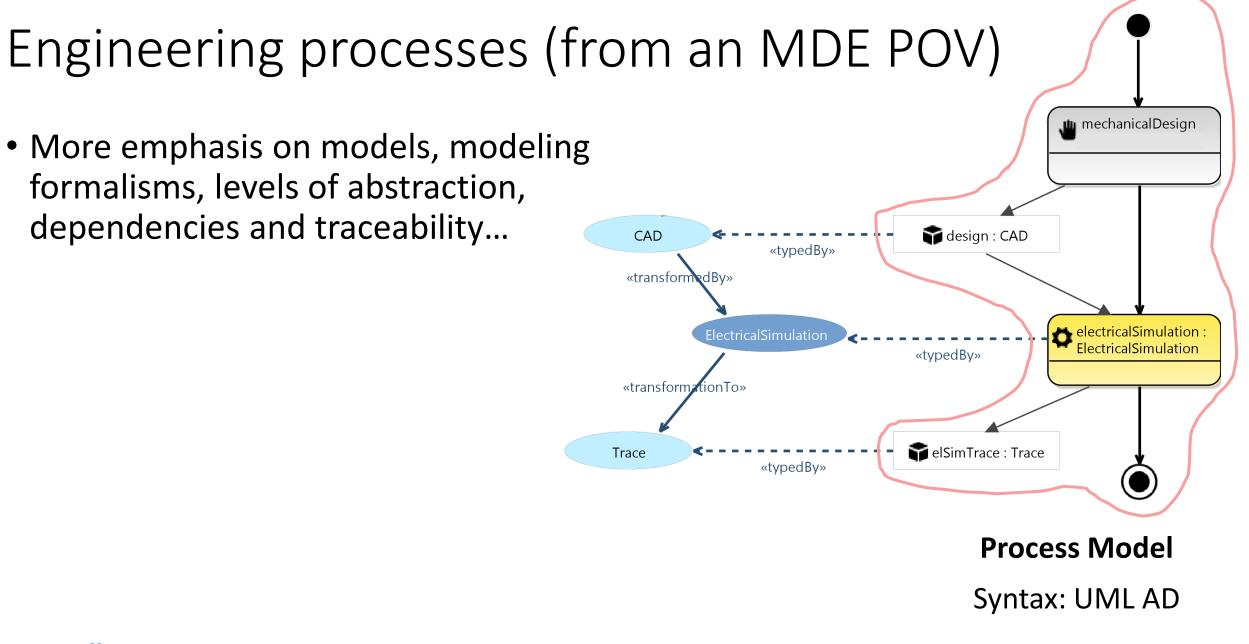




Université de Montréal









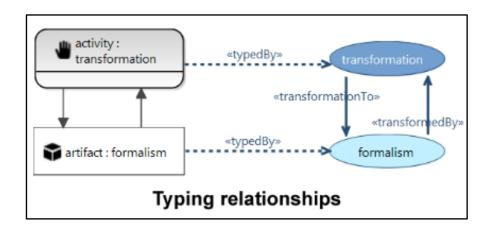
Engineering processes (from an MDE POV) 👜 mechanicalDesign : MechanicalDesign «typedBy» MechanicalDesign • More emphasis on models, modeling formalisms, levels of abstraction, formationTo» «tra dependencies and traceability... 👕 design : CAD CAD «typedBy» «transformedBy» electricalSimulation : ElectricalSimulation «typedBy» «transformationTo» elSimTrace : Trace Trace «typedBy» **Process Model**

Syntax: UML AD

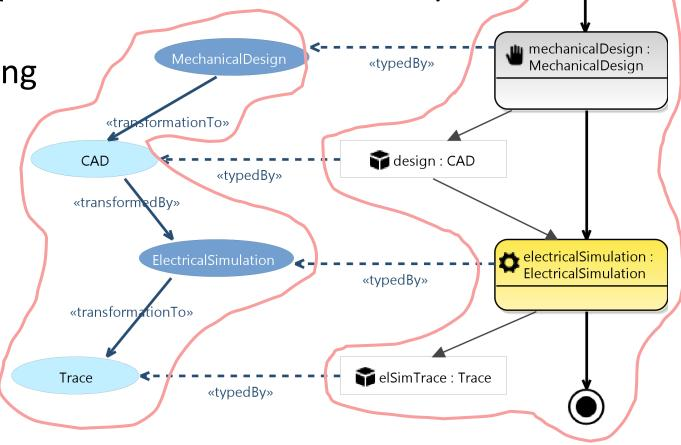


Engineering processes (from an MDE POV)

• More emphasis on models, modeling formalisms, levels of abstraction, dependencies and traceability...



FTG+PM



Formalism Transformation Graph

Process Model

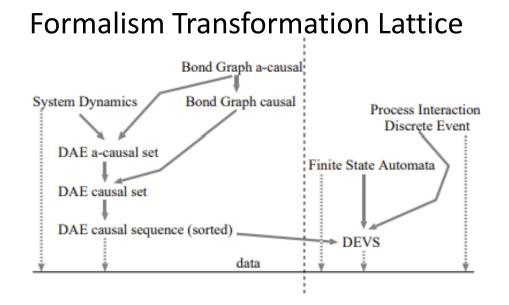
Syntax: UML AD



Lúcio, L., Mustafiz, S., Denil, J., Meyers, B., & Vangheluwe, H. (2012). The formalism transformation graph as a guide to model driven engineering. School Comput. Sci., McGill Univ., Tech. Rep. SOCS-TR2012, 1. 16

Application #0: Multi-paradigm modeling (MPM)

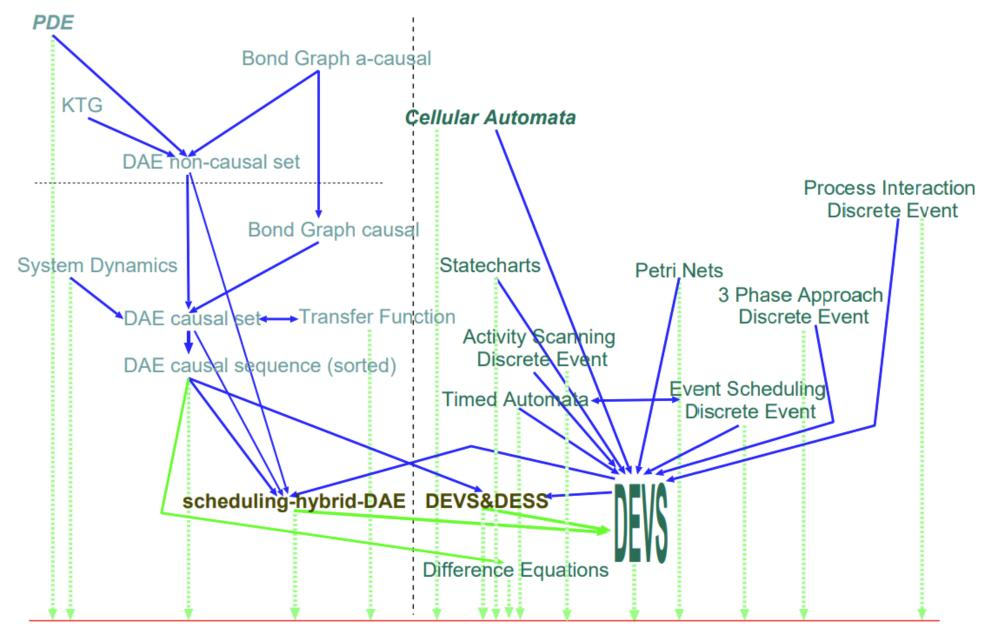
Transformation between formalism has different uses. Firstly, certain questions about a system can only be answered in certain formalisms, necessitating **model transformation** to the appropriate formalism. Secondly, to elicit the meaning of a coupled model consisting of sub-models in different formalisms, transformation of these sub-models to a **common formalism** is appropriate.







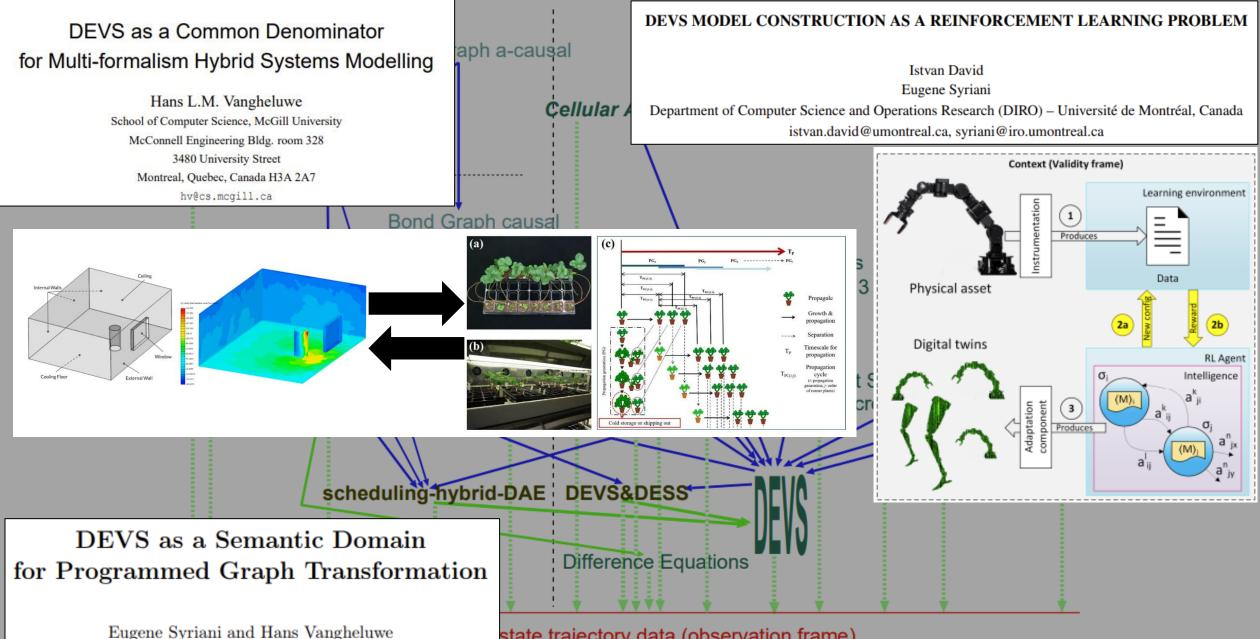
Vangheluwe, H., and Vansteenkiste, G.. "A multi-paradigm modeling and simulation methodology: Formalisms and languages." In *Simulation in Industry, Proceedings 8th European Simulation Symposium*, pp. 168-172. 1996.



state trajectory data (observation frame)



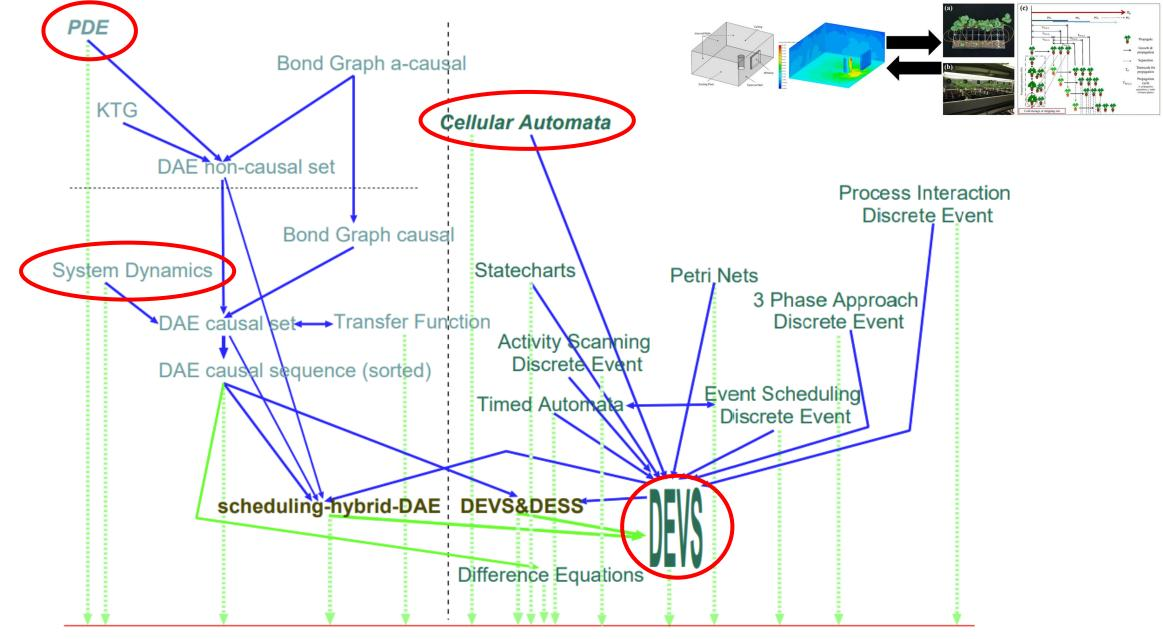
de Lara, J., and Vangheluwe, H. (2002, October). Computer aided multi-paradigm modelling to process Petri-nets and Statecharts. In *International Conference on Graph Transformation* (pp. 239-253). Springer, Berlin, Heidelberg.



state trajectory data (observation frame)

{esyria,hv}@cs.mcgill.ca

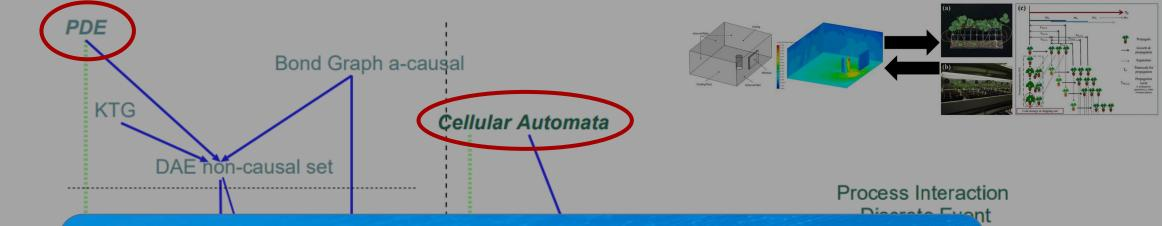
luwe, H. (2002, October). Computer aided multi-paradigm modelling to process Petri-nets and Statecharts. McGill University, School of Computer Science, Montréal, Canada, nce on Graph Transformation (pp. 239-253). Springer, Berlin, Heidelberg. 19



state trajectory data (observation frame)



de Lara, J., and Vangheluwe, H. (2002, October). Computer aided multi-paradigm modelling to process Petri-nets and Statecharts. In *International Conference on Graph Transformation* (pp. 239-253). Springer, Berlin, Heidelberg. 20



MPM: Model everything explicitly, at the most appropriate level(s) of abstraction, using the most appropriate modelling formalism(s) and processes.

state trajectory data (observation frame)

Difference Equations



de Lara, J., and Vangheluwe, H. (2002, October). Computer aided multi-paradigm modelling to process Petri-nets and Statecharts. In *International Conference on Graph Transformation* (pp. 239-253). Springer, Berlin, Heidelberg. 21

Other applications

Model transformation chains

• Analysis, optimization, execution

Université 🇰

de Montréal

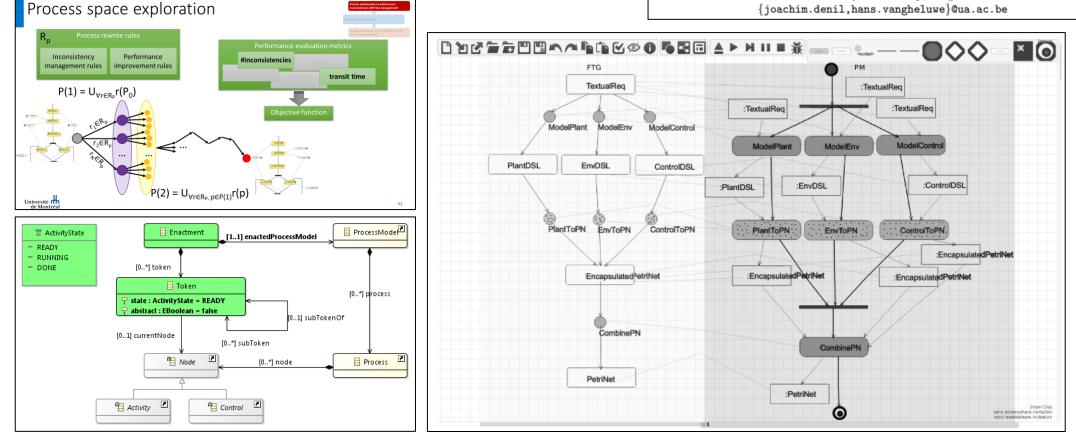
• Reuse, traceability, certification, etc

FTG+PM: An Integrated Framework for Investigating Model Transformation Chains

Levi Lúcio¹, Sadaf Mustafiz¹, Joachim Denil^{2,1}, Hans Vangheluwe^{2,1}, and Maris Jukss¹

¹ School of Computer Science, McGill University, Canada {levi,sadaf,joachim.denil,hv,mjukss}@cs.mcgill.ca ² University of Antwerp, Belgium {joachim.denil,hans.vangheluwe}@ua.ac.be

23



The Power Window case study

- Goal: development of a Power Window software controller
 - Complex embedded system: time-critical, safety-critical, hard real-time
 - Characteristic elements: requirements, architecture, plant-environment-control, verification via PN, hybrid behavioral simulation, deployment (AUTOSAR SWCs), code gen for ECUs

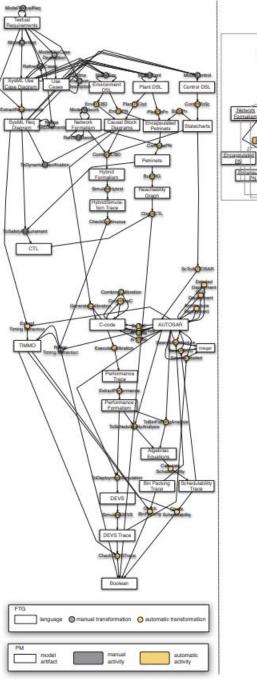


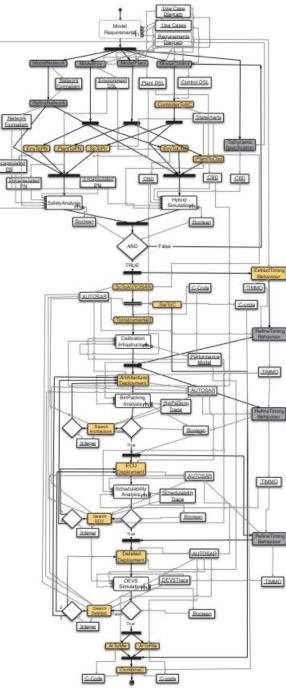


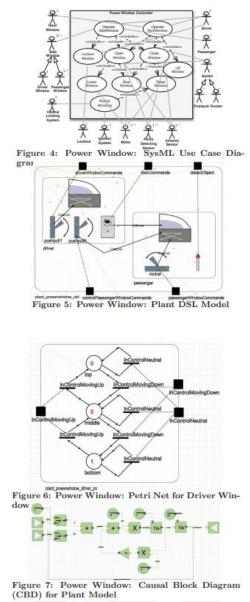












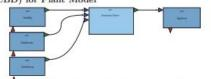


Figure 8: AUTOSAR Software Component Model









DEVS as a Semantic Domain for Programmed Graph Transformation

Eugene Syriani and Hans Vangheluwe

McGill University, School of Computer Science, Montréal, Canada, {esyria,hv}@cs.mcgill.ca

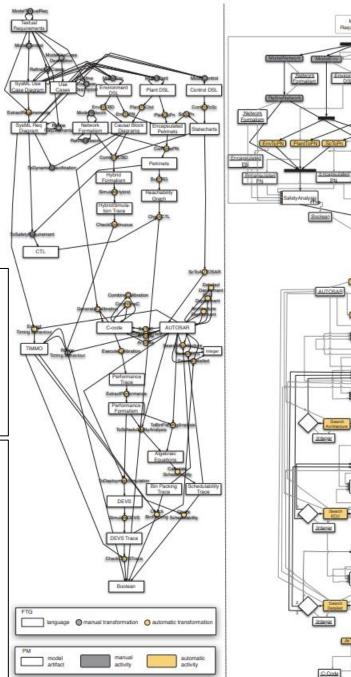
Application #0: Multi-paradigm modeling (MPM)

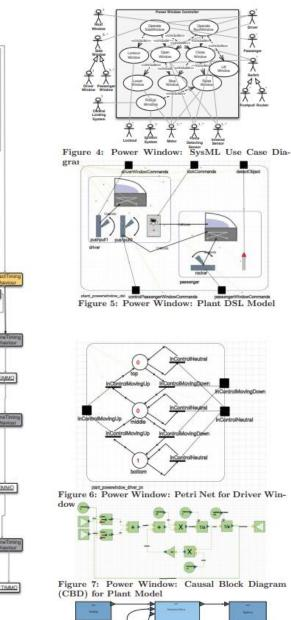
Transformation between formalism has different uses. Firstly, certain questions about a system can only be answered in certain formalisms, necessitating model transformation to the appropriate formalism. Secondly, to elicit the meaning of a coupled model consisting of sub-models in different formalisms, transformation of these sub-models to a common formalism is appropriate.





Vangheluwe, H., and Vansteenkiste, G., "A multi-paradigm modeling and simulation methodology: Formalisms and languages," In Simulation in Industry, Proceedings 8th European Simulation Symposium, pp. 168-172, 1996.





Performance Model

BinPackir

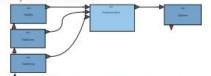
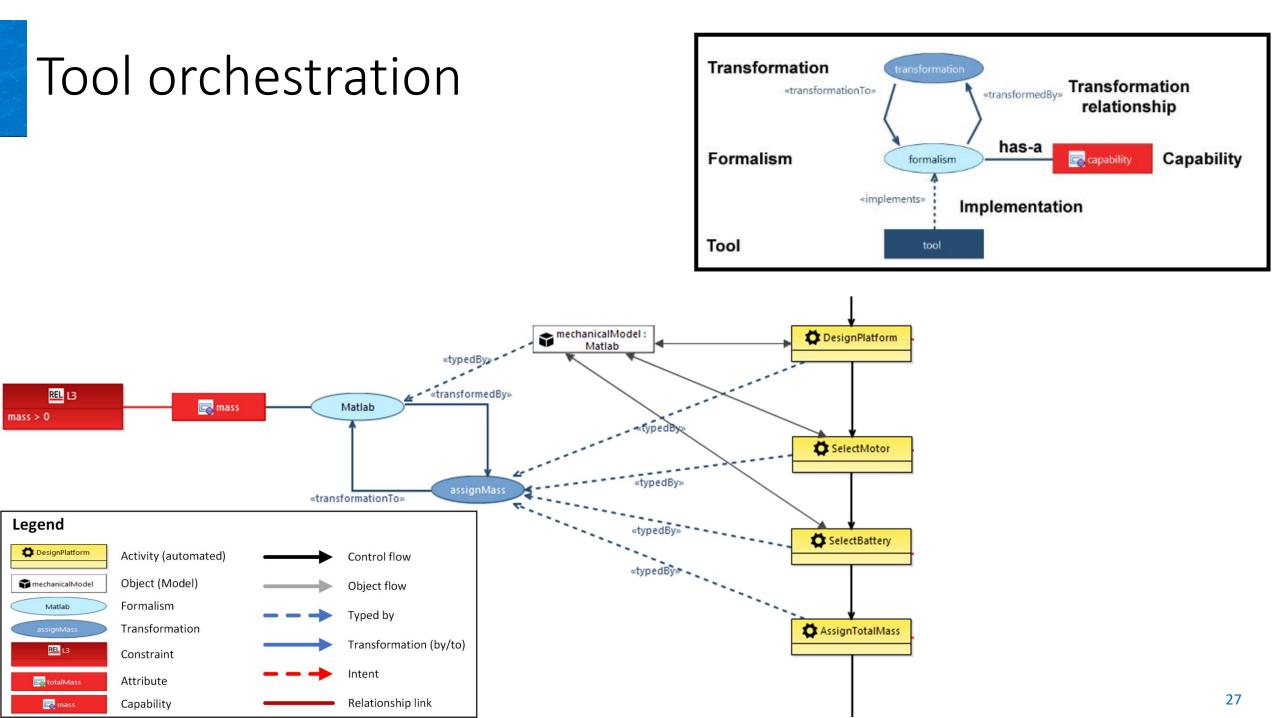
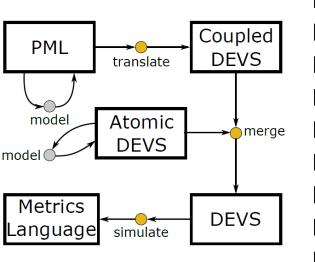
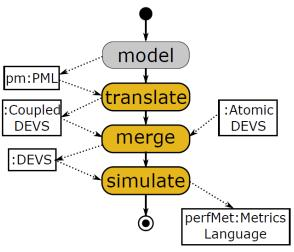


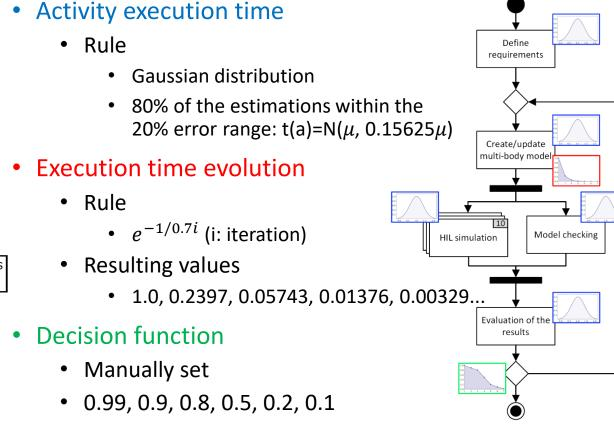
Figure 8: AUTOSAR Software Component Model



Performance evaluation of FTG+PM instances







Activity exec

time estimate

Exec. time

evolution function

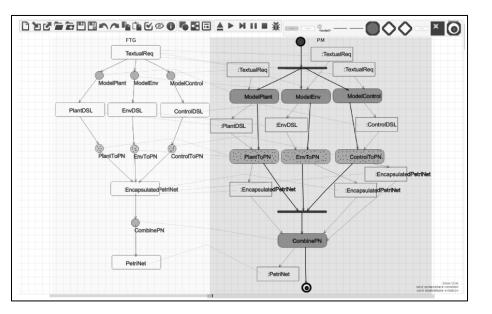
Decision

function

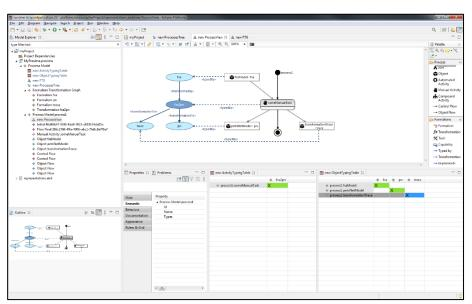
I. Dávid, Y. Van Tendeloo, H. Vangheluwe: *"Translating Engineering Workflow Models to DEVS for Performance Evaluation*". In Proceedings of the 2018 Winter Simulation Conference, pp. 616-627. IEEE Press, 2018.



Tool support



AToMPM



PROxIMA

https://atompm.github.io/ http://proximatools.org/



Yentl Van Tendeloo Bruno Barroca Simon Van Mierlo Hans Vangheluwe

August 31, 2016

- 2.1 Axiom I: Forever Running . .
- 2.2 Axiom II: Scalability
- 2.3 Axiom III: Minimal Content .
- 2.4 Axiom IV: Model Everything .
- 2.5 Axiom V: Human Interaction .
- 2.6 Axiom VI: Test-Driven
- 2.7 Axiom VII: Multi-View . . .
- 2.8 Axiom VIII: Multi-Formalism
- 2.9 Axiom IX: Multi-Abstraction .
- 2.10 Axiom X: Multi-User
- 2.11 Axiom XI: Interoperability . .

Some limitations and open questions

Potential topics to work on

- Inheritance/conformance in the FTG
- DEVS-based enactment
- Change management FTG
- Shortest path problems
- Process inference via the FTG
 - Process recommendations, process reuse
- FTG for machine learning
 - For the better understanding and generative construction of ML pipelines



